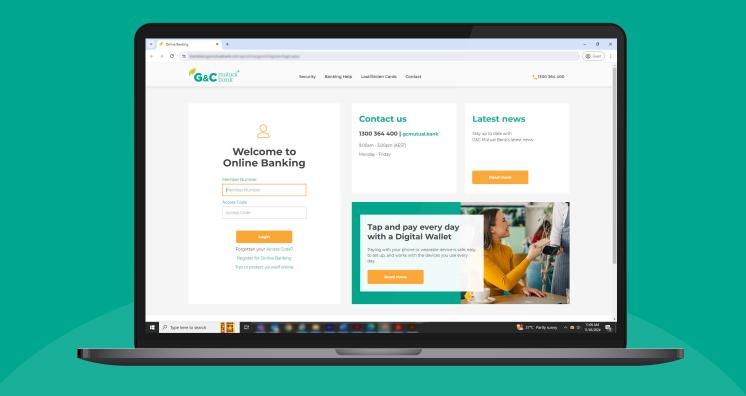


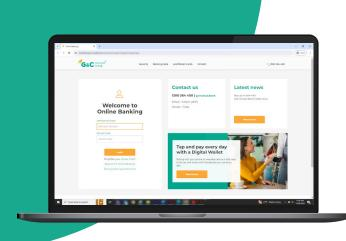
How to change your Access Code



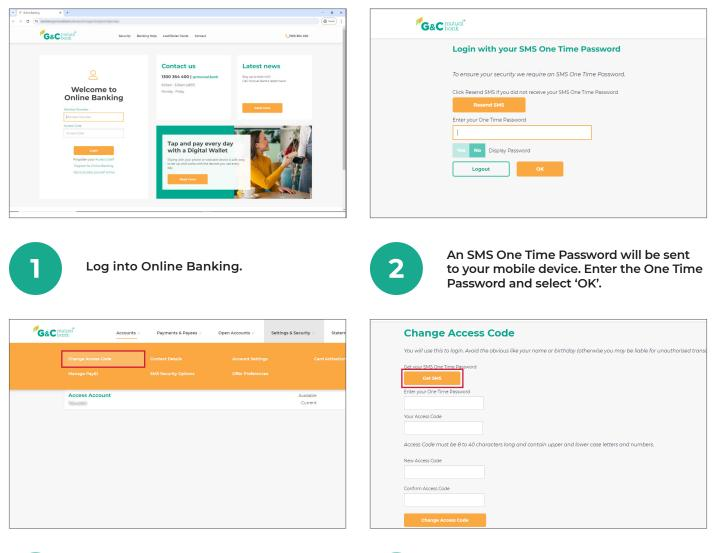
We're ready to help you 1300 364 400 | www.gcmutual.bank It's your bank, because you own it.



UGCHTG06_0725



Change your Access Code





Select 'Change Access Code' from 'Settings & Security' in the top drop down menu.



You will be prompted to verify yourself with a One Time Password. Select 'Get SMS' to generate your One Time Password.

You will use this to login. Avoid the obvious like your name or birthday (otherwise you may	You will use this to login. Avoid the obvious like your name or birthday (otherwise you may
Get your SMS One Time Password	Get your SMS One Time Password
Cet SMS	Got SMS
Enter your One Time Password	Enter your One Time Password
Your Access Code	Your Access Code
Access Code must be 8 to 40 characters long and contain upper and lower case letters an	Access Code must be 8 to 40 characters long and contain upper and lower case letters an
New Access Code	New Access Code
Confirm Access Code	Confirm Access Code
Change Access Code	Change Access Code

5

Enter the One Time Password you received to your mobile device and your current Access Code.

Enter your One Time Password	
Your Access Code	
Access Code must be 8 to 40 characters long and contain upper and lower case letters an	
New Access Code	
Confirm Access Code	
Change Access Code	



Enter your new Access Code and confirm your new Access Code in the second field.*



Select 'Change Access Code'.

*Your Access Code must be 8-40 characters and contain upper and lower case letters and numbers. Don't use your name, birthday, pets name or other things that may be easy to guess or gather from social media.

lt's your bank, because you own it.

G&C Mutual Bank

1300 364 400 info@gcmutual.bank www.gcmutual.bank

Unity Bank Limited ABN 72 087 650 637 | AFSL and Australian Credit Licence 238311

